Project:



LIFT 80 Robatayaki Mibrasa® with elevating system

TECHNICAL INFORMATION

Reference	RMSE80
Fire up time*	30 min
Cooking temperature	250 °C
Max nº grills / level	2
Initial charcoal load ¹	4 kg
Charcoal load duration ²	5 h
Equivalent power*	1.8 kW
Exhaust rate	2500 m3/h
Net weight ³	134 kg
Crated weight ³	183 kg
Crate dimensions (Width x Depth x Height)	1110 x 560 x 1240 mm

*Approximate data

1. Consult instruction manual 2. Will vary depending on quality of charcoal

3. Weight with accessories included

INCLUDED ACCESSORIES

- 2 top grills [RTG]

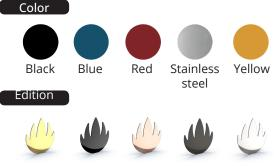
 - 2 lower grills [RLG]
- Mibrasa tong [TG] Metal brush [CEP]

Ash shovel [PALA]

- Support bars (4)
- Ember poker [PK]

OPTIONAL ACCESSORIES

- Top and lower mesh grill [TGM] [LGM]
- Perforated teppanyaki griddle [PTG]
- Espeto kit [KITESPRMSE80]
- Gastronorm kit [SGN80] End of service lid [TAPARM80]
- Drop-leaf table [DLS]
- Flat top teppanyaki griddle [FTTG]
- Stand [S80]



Gold Black

Copper Titanium Silver

QUALITY GUARANTEE

LISTED





FEATURES

WHAT IS A ROBATAYAKI?

Inspired by the centuries-old Japanese style of cooking Robatyaki, or often known as Robata, we have created the Mibrasa® Robatayaki.

A multi-tier open charcoal grill equipped with accessories to perform a range of cooking techniques using grills, Teppanyaki hot plates or skewers. Robata grilling lends to an array of foods from meat, fish, seafood and vegetables, imparting light smoky aromas and flavors we seek in grill cooking.

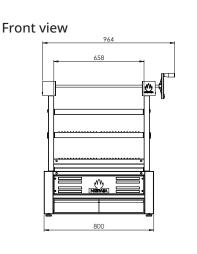
Originating from the Japanese tea ceremony, which overtime found its way to the north Japanese fishermen utilizing this method to keep food hot while out at sea for long periods. The evolution of the Robatayaki has brought it into the modern kitchen, where chefs prepare the food and display their showmanship in front of diners allowing them to take part in the entire cooking experience.

QUALITY AND CONSTRUCTION

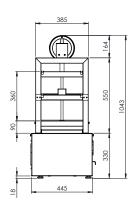
The Mibrasa® Robatayaki is manufactured with the highest quality steels of the latest technology following the most rigorous quality controls.



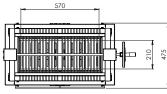
LIFT 80 Robatayaki Mibrasa® with elevating system



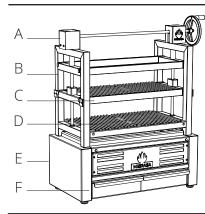
Side view

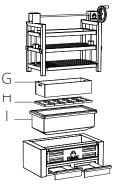


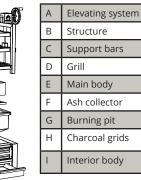
Top view



Dimensions in mm







Revit drawings available on request at mibrasa@mibrasa.com

INSTALLATION GUIDELINES AND SAFETY STANDARDS

Recommended installation height	700 mm
Clearances to construction/other appliances from the Robatayaki	76 mm
Clearances of flammable materials from the Robatayaki	300 mm
Clearance of workspace from front of the Robatayaki	700 mm

It is recommended to use a lifting device to lift the Robatayaki and place on the countertop/stand. Consult Robatayaki instruction manual for further information.



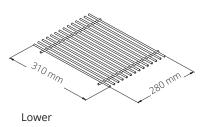


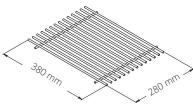
Perforated teppanyaki griddle



GRILL DIMENSIONS

Тор









LIFT 80 + S80 Robatayaki Mibrasa[®] with elevating system and stand

OPTIONAL STAND



TECHNICAL INFORMATION

Ref.	RMSE80 + S80
Net weight ³	164 kg
Crated weight ³	222 kg
Crated dimensions (Width x Depth x Height)	1110 x 560 x 1800 mm

Ref.	S80
Net weight ³	30 kg
Crated weight ³	39 kg
Crated dimensions (Width x Depth x Height)	1111 x 560 x 850 mm

OPTIONAL ACCESSORIES

Stainless steel casters [WINOXG]

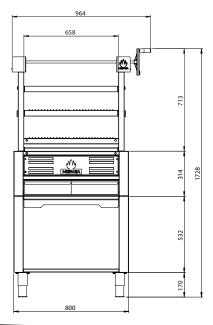
FRONT VIEW

QUALITY GUARANTEE

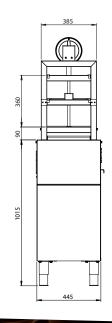
Rev. 2/24

GOST-R

LISTED MH63714 Manufacturer's Argents for the Food Service Industry



SIDE VIEW



*Adjustable leg height: 135-195 mm

Mibrasa[®] Charcoal Ovens S.L C/Joan Rovira i Bastons, 26 17230 Palamós - Spain +34 972 601 942 - mibrasa@mibrasa.com www.mibrasa.com