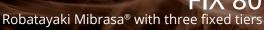


# FIX 80





#### **FEATURES**

#### WHAT IS A ROBATAYAKI?

Inspired by the centuries-old Japanese style of cooking Robatyaki, or often known as Robata, we have created the Mibrasa® Roba-

A multi-tier open charcoal grill equipped with accessories to perform a range of cooking techniques using grills, Teppanyaki hot plates or skewers. Robata grilling lends to an array of foods from meat, fish, seafood and vegetables, imparting light smoky aromas and flavors we seek in grill cooking.

Originating from the Japanese tea ceremony, which overtime found its way to the north Japanese fishermen utilizing this method to keep food hot while out at sea for long periods. The evolution of the Robatayaki has brought it into the modern kitchen, where chefs prepare the food and display their showmanship in front of diners allowing them to take part in the entire cooking experience.

#### **QUALITY AND CONSTRUCTION**

The Mibrasa® Robatayaki is manufactured with the highest quality steels of the latest technology following the most rigorous quality controls.

#### **TECHNICAL INFORMATION**

Reference	RM80
Fire up time*	30 min
Cooking temperature	250 °C
Max nº grills / level	2
Initial charcoal load¹	4 kg
Charcoal load duration <sup>2</sup>	5 h
Equivalent power*	1.8 kW
Exhaust rate	2500 m3/h
Net weight <sup>3</sup>	115 kg
Crated weight <sup>3</sup>	164 kg
Crate dimensions (Width x Depth x Height)	1110 x 560 x 1240 mm

\*Approximate data 1. Consult instruction manual 2. Will vary depending on quality of charcoal 3. Weight with accessories included

# **INCLUDED ACCESSORIES**

- 2 top grills [RTG]
- 2 lower grills [RLG]
- Support bars (4)
- Ember poker [PK]
- Ash shovel [PALA]
- Mibrasa tong [TG]
- Metal brush [CEP]

## **OPTIONAL ACCESSORIES**

- Top and lower mesh grill [TGM] [LGM]
- Perforated teppanyaki
- griddle [PTG] Flat top teppanyaki griddle •
- Espeto kit [KITESPRM80]
- Gastronorm kit [SGN80]
- End of service lid [TAPARM80]
- Drop-leaf table [DLS]
  - Stand [S80]

#### Color

[FTTG]



Black







steel



Edition











Gold

Black

Copper Titanium

Silver





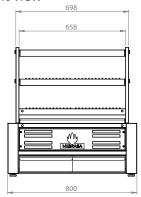




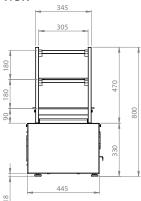




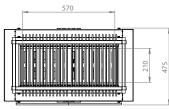
#### Front view



### Side view

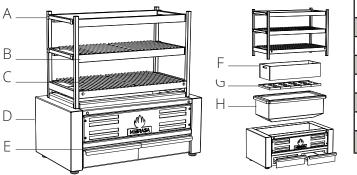


## Top view



Dimensions in mm

Revit drawings available on request at mibrasa@mibrasa.com



Α	Structure
В	Support bars
С	Grill
D	Main body
Е	Ash collector
F	Burning pit
G	Charcoal grid
Н	Interior body

# INSTALLATION GUIDELINES AND SAFETY STANDARDS

Recommended installation height	700 mm
Clearances to construction/other appliances from the Robatayaki	76 mm
Clearances of flammable materials from the Robatayaki 300 mm	
Clearance of workspace from front of the Robatayaki	700 mm



It is recommended to use a lifting device to lift the Robatayaki and place on the countertop/stand. Consult Robatayaki instruction manual for further information.

## GRILLS

Grill



Mesh grill



Flat top teppanyaki griddle

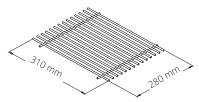


Perforated teppanyaki griddle

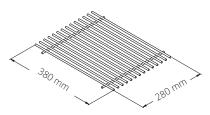


# **GRILL DIMENSIONS**

Тор



Lower





## **OPTIONAL STAND**



## **TECHNICAL INFORMATION**

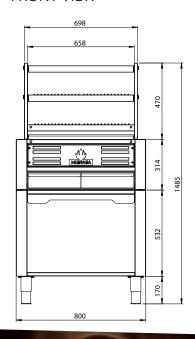
Ref.	RM80 + S80
Net weight³	145 kg
Crated weight <sup>3</sup>	203 kg
Crated dimensions (Width x Depth x Height)	1110 x 560 x 1800 mm

Ref.	S80
Net weight <sup>3</sup>	30 kg
Crated weight <sup>3</sup>	39 kg
Crated dimensions (Width x Depth x Height)	1111 x 560 x 850 mm

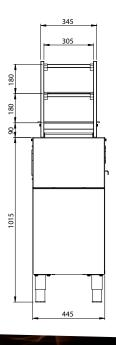
## OPTIONAL ACCESSORIES

Stainless steel casters [WINOXG]

### **FRONT VIEW**



#### SIDE VIEW



\*Adjustable leg height: 135-195 mm

QUALITY GUARANTEE









